



Features

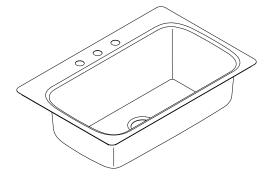
- 36" minimum base cabinet width
- Single bowl
- 9" (229 mm) depth provides generous workspace
- Three faucet holes
- Includes installation hardware

Installation

Top-mount

Optional Products/Accessories

K-9000 P-Trap



Codes/Standards ASME A112.19.3/CSA B45.4

ASME A112.19.3/CSA B45.4 IAPMO Certification

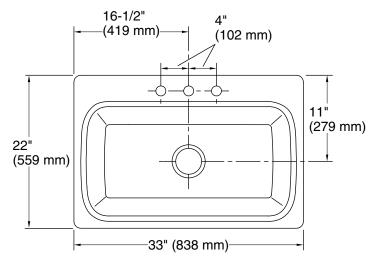
Lifetime Limited Warranty for KOHLER® Stainless Steel Sinks

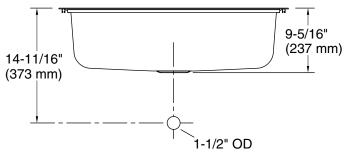
See website for detailed warranty information.

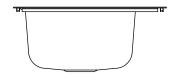












Technical Information

All product dimensions are nominal.

Bowl configuration: Single Center(s): 4

Min. base cabinet 36" (914 mm)

width:

Bowl area (Only): Length: 29-7/16" (748 mm)

Width: 15-11/16" (399 mm) Bowl depth: 9" (229 mm) Water depth: 9" (229 mm)

Number of deck 3

holes:

Faucet hole spacing: 4" (102 mm)

Drain hole: 3-3/4" (94 mm)

Template: Top-mount, 1068371-7, required, not

included

Notes

Install this product according to the installation instructions.

NOTICE: Countertop manufacturer or cutter must use the cut-out template provided with the product, or a current one provided by Kohler Co. (call 1-800-4-KOHLER). Kohler Co. is not responsible for cutout errors when the incorrect cut-out template is used.

