In dramatic contrast to the die-cast metal body, two symmetrical reveals cut from a solid piece of optically pure acrylic adorn the top and bottom of the Voto wall sconce. Beautiful LED light pours from the top and bottom of the thick-cut acrylic to provide ample illumination. Also available as a downlight or uplight to meet the needs of all outdoor applications.

#### High quality LM80-tested LEDs

for consistent long-life performance and color

#### Outstanding protection against the elements:

- Marine-grade powder coat finishes
- Stainless Steel mounting hardware
- Impact-resistant, UV stabilized frosted acrylic lensing

#### Up light and down light option

## **SPECIFICATIONS**

DELIVERED LUMENS	909.1 Up-Downlight / 538.2 Downlight
WATTS	19.9 Up-Downlight / 11.5 Downlight
VOLTAGE	Universal 120-277V, with integral transient 2.5kV surge protection (driver)
DIMMING	0-10, ELV
LIGHT DISTRIBUTION	Symmetric Up/Down Lighting, or Down Only
MOUNTING OPTIONS	Wall
PERFORMANCE OPTIONS	Surge Protector
ССТ	2700K, 3000K or 4000K
CRI	80+
COLOR BINNING	3 Step
BUG RATING	Up-Downlight B0-U3-G1 / Downlight B0-U2-G0
DARK SKY	Compliant (Downlight)
WET LISTED	IP65
GENERAL LISTING	ETL
CALIFORNIA TITLE 24	Can be used to comply with CEC 2016 Title 24 Part 6 for outdoor use. Registration with CEC Appliance Database not required.
START TEMP	-30°C
FIELD SERVICEABLE LED	Yes
CONSTRUCTION	Aluminum
HARDWARE	Stainless Steel
FINISH	Marine Grade Powder Coat
LED LIFETIME	L70; 70,000 Hours
WARRANTY*	5 Years
WEIGHT	7.2 lbs.



VOTO 6, DOWN ONLY shown in bronze



VOTO 6, UP/DOWN shown in bronze



VOTO 6, DOWN ONLY shown in charcoal



VOTO 6, UP/DOWN shown in charcoal

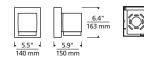
\* Visit techlighting.com for specific warranty limitations and details.

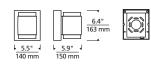
## ORDERING INFORMATION

7000WVOT	CRI/CCT	LENGTH	FINISH	FUNCTION*	VOLTAGE	DISTRIBUTION	OPTIONS
	827 80 CRI, 2700K   830 80 CRI, 3000K   840 80 CRI, 4000K	<b>6</b> 6"	<ul><li>Z BRONZE</li><li>H CHARCOAL</li></ul>	DO DOWNLIGHT ONLY UD UPLIGHT /DOWNLIGHT	<b>UNV</b> 120V–277V	S SYMMETRIC	SURGE PROTECTION
*DOWNLIGHT - 9W/	850 LUMENS; UP & DOWN	ILIGHT - 18W	/1500 LUMENS				

# VOTO 6 WALL SCONCE

3.2" \_\_\_\_\_81 mm





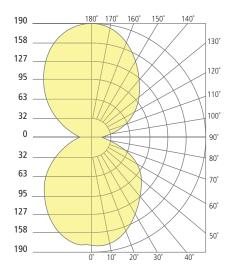
Voto Small, Up/Down

Voto Small, Down Only

## PHOTOMETRICS\*

#### VOTO 6 UP/DOWN

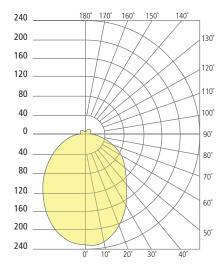
Total Lumen Output:	909
Total Power:	19.9
Luminaire Efficacy:	45.6
Color Temp:	4000K
CRI:	80+
BUG Rating:	B0-U3-G1



## VOTO 6 DOWN

Total Lumen Output:	538.2
Total Power:	11.5
Luminaire Efficacy:	46.6
Color Temp:	4000K
CRI:	80+
BUG Rating:	B0-U2-G0

3.2" 81 mm



## **PROJECT INFO**

#### FIXTURE TYPE & QUANTITY

(I)

JOB NAME & INFO

NOTES



GENERATION BRANDS 7400 Linder Avenue, Skokie, Illinois 60077 T 847.410.4400 F 847.410.4500

© 2016 Tech Lighting, L.L.C. All rights reserved. The "Tech Lighting" graphic is a registered trademark of Tech Lighting, L.L.C. Tech Lighting reserves the right to change specifications for product improvements without notification.

techlighting.com

\*For latest photometrics, please visit www. techlighting.com/OUTDOOR